The Reason for a Flower by Ruth Heller (1983)

Activities

Meets the following standards of the Pennsylvania Department of Education:

English Language Arts

- CC.1.3 Reading Literature
- CC.1.1.K.C
- CC.1.5.1E

Science and Technology and Engineering Education

- 3.1.K.A3
- 3.1.1.A5
- 3.1.1.B1





The Reason for a Flower introduces children to flowers, their pollinators, and their seeds. It explains, in rhyme, that the reason for flowers is to attract pollinators and to create new seeds. The book is appropriate for children in kindergarten through fourth grade. All the activities can be used with all ages with some adaptations. Activity suggested age group & materials needed:

Butterfly Maze

- \circ Kindergarten 2nd grade
- Materials: pencils, crayons/markers
- Flower Puzzle
 - \circ Kindergarten 3rd grade
 - Materials: scissors, card stock

Pollinators and Seeds

- Kindergarten 4th grade
- Materials: pencil, crayons/markers

Parts of a Flower

- \circ 2nd grade 4th grade
- o Materials: pencils

Flower Rhymes

- \circ 2nd grade 4th grade
- Materials: pencils

Design a Seed

- \circ Kindergarten 4th grade
- Materials: pencils, crayons/markers

Grass Head – Take Home Activity


- \circ Kindergarten 4th grade
- Materials: grass seeds, soil, clear cup, water, markers, scissors, arts & crafts supplies





Butterfly Maze

Help the butterfly pollinate the flower!








Flower Puzzle

Cut along the lines to create this flower jigsaw puzzle. Hint: For best result print on thick card stock paper.





Pollinators and Seeds

Explore your yard or garden for pollinators. How many can you find? Draw a picture or write about them here.





What did you eat today? Did it contain any seeds? Draw a picture or write about them here.



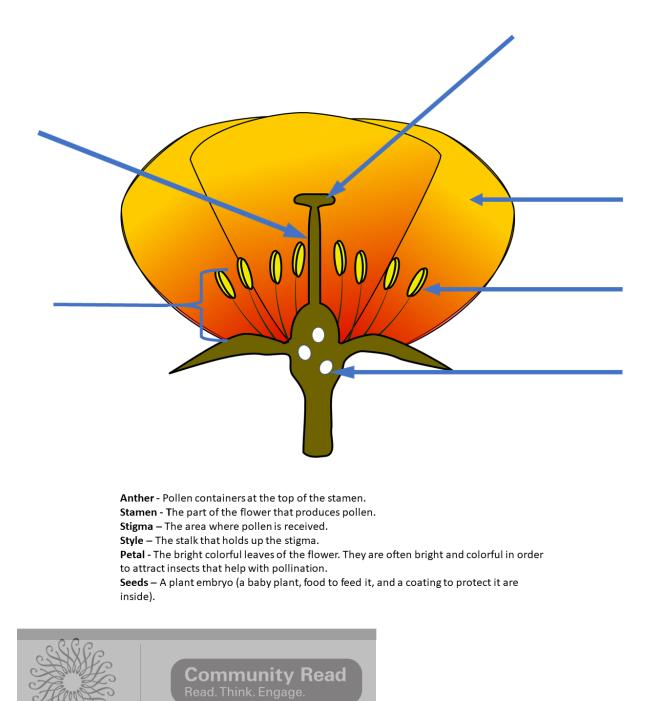






Parts of a Flower

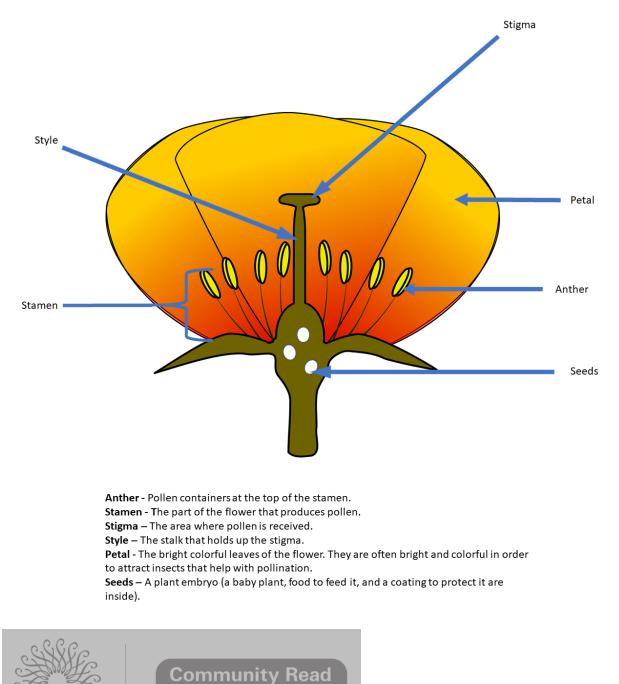
Label the flower parts: anther, stamen, stigma, style, petal, seeds.





Answer Key - Parts of a Flower

Label the flower parts: anther, stamen, stigma, style, petal, seeds.



Flower Rhymes

<u>The Reason for a Flower</u> is written in rhyme. Find a rhyming word for each flower listed below. There is a word bank if you need it!

Daisy –	Tulip –
Rose –	Bluebell –
Рорру —	Carnation –
Lily —	Chrysanthemum
Aster –	Marigold -

Daffodil –

Drum	Faster	Floppy
Fold	Frill	Lazy
Nose	Silly	Slip
Station	Swell	

Word Bank

Use one or two of your rhyming pairs to write and illustrate a silly sentence. Ex. The giant **sunflower** was squeezed into a tiny **shower**.





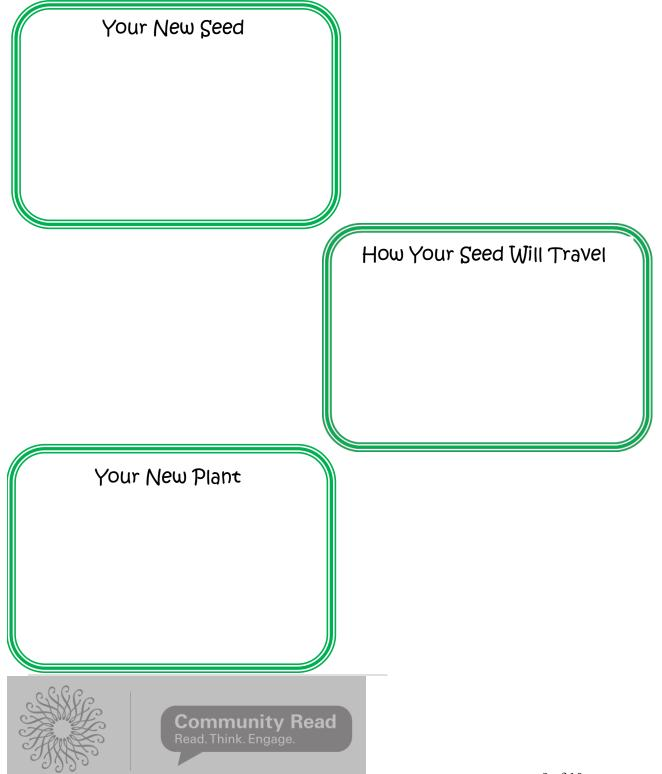


Design a New Seed

•Draw your seed in the first box.

•Decide how your seed will travel (wind, water, animal, person). Draw that in the next box.

•Draw the plant that will grow from your seed in the last box.



LONGWOOD GARDENS

Grass Head

Suggested at Home Activity – Grass seed cup craft

Materials Needed:



- grass seeds
- potting soil
- clear cup
- water
- markers
- scissors
- arts and craft supplies

Directions:

- Draw a silly face on the cup with markers or using craft supplies.
- Fill cup ³/₄ full with potting soil.
- Sprinkle grass seeds and cover with thin layer of soil.
- Water and place in a sunny spot.
- Water daily and watch for "green hair"!
- Trim "hair" as needed.

